Research Journal of Environmental and Earth Sciences 7(2): 24-28, 2015

DOI:10.19026/rjees.7.5266

ISSN: 2041-0484; e-ISSN: 2041-0492 © 2015 Maxwell Scientific Publication Corp.

Submitted: July 18, 2013 Accepted: August 02, 2013 Published: May 20, 2015

Research Article

Natural Cyanide Attenuation in a Tailings Dam in South-Western Ghana

¹S.A. Ndur, ²J.M. Doe and ¹E.K. Asiam ¹Department of Mineral Engineering, University of Mines and Technology, P.O. Box: 237, Tarkwa, ²AngloGold Ashanti, Iduapriem Mine, P.O. Box: 298, Tarkwa, Ghana

Abstract: The aim of this study was to investigate the viability of light and aeration (oxygen) in cyanide attenuation of gold tailings material in a tropical environment. It was established that under aeration conditions free cyanide (CN_F) concentration reduced from 200 mg/dm³ to below 0.03 mg/dm³ in 60 h weak acid dissociable cyanide (WAD_{CN}) concentration reduced from 200 mg/dm³ to 6 mg/dm³ after 60 h. Under non-aeration conditions CN_F concentrations reduced from 200 mg/dm³ to 60 mg/dm³ within 108 h, the pH reduced from 10.80 to 9.41. WAD_{CN} concentration decreased from 200 mg/dm³ to 73 mg/dm³ within 48 h. It then increased to 150 mg/dm³ after 60 h and then gradually decreased to 100 mg/dm³ after 144 h. It was inferred that volatilisation of HCN was the dominant mechanism accounting for degradation of CN_F Degradation of complex cyanide species and this was enhanced by sunlight and aeration. It was concluded that natural cyanide attenuation is possible but the rate of degradation particularly for WAD_{CN} is not as fast as free cyanide. Hence it is not a suitable process for cyanide degradation in tropical environment.

Keywords: Aeration, attenuation, cyanide, natural, sunlight, tailings dam

INTRODUCTION

Cyanide remains the most economically-viable and therefore widely used lixiviant for gold extraction worldwide (Yannopoulos, 1991). Residual cyanide occurs in gold tailings material as free cyanide, simple cyanide compounds and complex alkali-metal cyanides (Marsden and House, 2006). Moran (1999), Kidd (1988) and Hendrickson and Daignault (1973) report that cyanide in impoundment structures is either volatalised as hydrogen cyanide gas or seeps out slowly as ferrocyanide, a Strong Acid Dissociable (SAD) form, which is stable and has negligible impact on the environment. There are reports (Smith and Mudder, 1991) that cyanide will break down into other less toxic compounds and complexes when exposed to sunlight. However, others (Oudjehani et al., 2002; Hendrix et al., 1987) report that not all cyanide used in mineral processing breaks down quickly. They indicate that while many of the decomposition products such as cyanate and thiocyanate are generally less toxic than the original cyanide, they are known to be toxic to aquatic organisms and may persist in the environment for significant periods of time.

Metal-cyanide complexes that may form in tailings ponds are much less soluble than free cyanide and frequently form solids that precipitate within the tailings material. If these complexes are released into the near-surface environment, they may decompose at varying rates, releasing cyanide into the geoenvironment (Botz and Mudder, 2000). For example, some of the strong metal cyanide complexes, which do not break down even in the presence of strong acids will decompose when exposed to sunlight, releasing cyanide.

In many gold-processing plants, part of the cyanide-containing solution is recycled as process solution, while the remaining residual cyanide in the tailings effluent are attenuated naturally. While this technique can be effective in arid regions where high evaporation and low rainfall rates promote rapid natural cyanide degradation, it is doubtful if this will be effective in tropical regions where rainfall is high and evaporation rates are low. This study attempts to provide information on the influence of light and aeration (oxygen) on natural cyanide attenuation in a tailings dam particularly in tropical climates.

MATERIALS AND METHODS

Tailings material was obtained from a gold mine in Ghana. The tailings material from this mine is impounded in a 10-ha structure. Tailings dam conditions were simulated using a 4-m HDPE poly pipe that was blanked with flanges at both ends to prevent leakages. An opening was made at the top of the pipe for light penetration, aeration and for sampling. To

simulate non-aeration condition a similar pipe was constructed; the opening at the top was covered and only opened for sampling and thereafter covered. To study free cyanide ($\mathrm{CN_{F}}$) attenuation 10 L of a 200 mg/dm³ cyanide solution at a pH of 10.80 conditioned with lime was poured into each of the HDPE poly pipes. Samples from both pipes were taken at 12-h intervals after start of experiment for pH measurement and free cyanide analysis.

To investigate the effect of Weak Acid Dissociable Cyanide (WAD_{CN}) attenuation, 10 L of a 200 mg/dm³ cyanide solution containing 150 mg/dm³ Cu was poured into each of the HDPE poly pipes. Samples from both pipes were taken at 12 h intervals, the CN_F and Cucyanide complex concentrations were determined. To provide information on cyanide complexes degradation in a normal tailings dam 15 L of tailings material was filtered. The pH of the filtrate was 10.62, CN_F was 200 mg/dm³ and WAD_{CN} was 139.6 mg/dm³. About 10 L filtrate was poured into each the of HDPE poly pipe. Samples from each were taken at 12 h intervals for analyses. The daily average day and night temperatures were 32°C and 26°C, respectively.

Cyanide analyses: Free cyanide concentration was determined by silver nitrate titration using rhodamine as indicator. The concentration of WAD_{CN} was determined using the Picric acid method. Solutions pH was measured using an OAKTON pH 510 series, whiles Dissolved Oxygen (DO) levels were measured with a Digital-Temp-O₂-Mat-Model 4000.

RESULTS AND DISCUSSION

The results of the experimental work are presented in the following sections:

Free cyanide attenuation under aeration condition:

The results of CN_F attenuation under aeration and non-aeration conditions are presented in Fig. 1 and 2 respectively. In Fig. 1 it is observed that a sharp reduction in CN_F concentration from 200 mg/dm³ to 80 mg/dm³ occurred within the first 12 h. Thereafter, there was a gradual reduction until the CN_F was completely attenuated at 60 h. The results show that a 200 mg/dm³ CN_F from solution was naturally attenuated within 60 h. Within this period the pH declined from about 10.80 to 9.41 suggesting that volatilization may be the route of

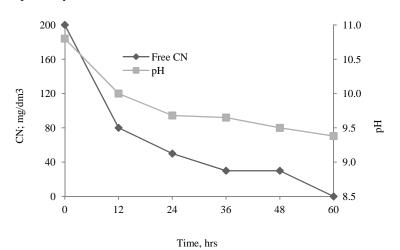


Fig. 1: Variation in free CN- concentration and pH values under aeration attenuation

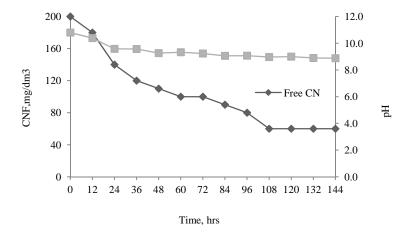


Fig. 2: Variation in CN- concentration and pH under non-aeration attenuation

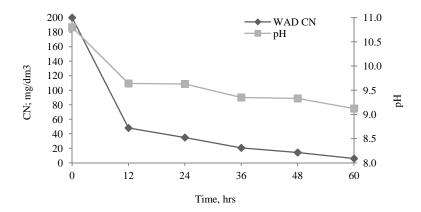


Fig. 3: Variation in WAD_{CN}, vs. and pH values under aeration condition

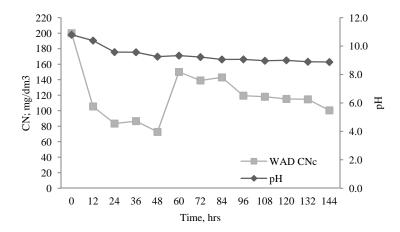


Fig. 4: Variation in WAD_{CN}, vs. and pH values under non-aeration condition

attenuation of CN_F under the experimental conditions. This result confirms results of similar work by Lorosch (2001).

From Fig. 2 it can be seen that there was a gradual reduction in CN_F from 200 mg/dm³ to 60 mg/dm³ within 108 h and thereafter there was no significant reduction. The results show that a 200 mg/dm³ CN_F solution could not naturally attenuate under nonaeration conditions probably due to the absence of aeration and light. The above observation confirms the work of Simovic *et al.* (1985) that oxygen and light are essential for natural attenuation of cyanide in tailings materials.

Attenuation of copper cyanide complexes (WAD_{CN)}: Results of copper-cyanide complex attenuation are presented in Fig. 3 and 4 respectively. It can be seen that that under aeration condition there was a reduction in WAD_{CN} from 200 mg/dm³ to 6 mg/dm³ after 60 h. The pH decreased from 10.8 to 9.1 within the same period. There was no free cyanide after 60 h.

Under non-aeration conditions (Fig. 4) WAD_{CN} concentration decreased from 200 mg/dm³ to 73 mg/dm³ within 48 h. It then increased to 150 mg/dm³

after 60 h and then gradually decreased to $100~\text{mg/dm}^3$ after 144 h. Within the same time interval pH decreased from 10.80 to 9.26 and then rose to 9.33 before gradually reducing to 8.88 after the 144 h. Thus, it can be inferred that under non-aeration conditions WAD_{CN} is not attenuated easily confirming the assertion that light is important in natural cyanide degradation.

Attenuation of cyanide species in an existing tailings dam: Results of attenuation of cyanide species in an existing tailings liquid phase are presented in Fig. 5 and 6 under aeration and non-aeration conditions respectively. Under aeration conditions (Fig. 5) the CN_F decreased gradually from 200 mg/dm³ to below detection within 84 h. For WAD_{CN} cyanide a zigzag pattern was observed (Fig. 6)

It is possible that during the night attenuation of WAD_{CN} cyanide takes place and during the day WAD_{CN} cyanide concentration increases again. The mechanism of attenuation can be depicted as follows:

$$M(CN)_4^{2-} \rightarrow M^{2+} + 4CN^-$$
 (1)

$$CN^- + H_2O \rightarrow HCN + OH^- \tag{2}$$

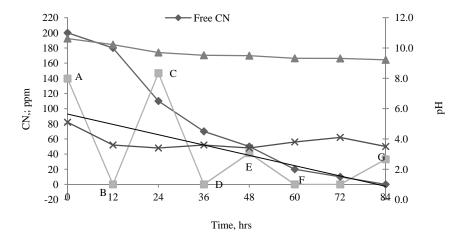


Fig. 5: Variation in WAD $_{CN}$, vs. and pH, DO in an existing tailings dam under aeration condition

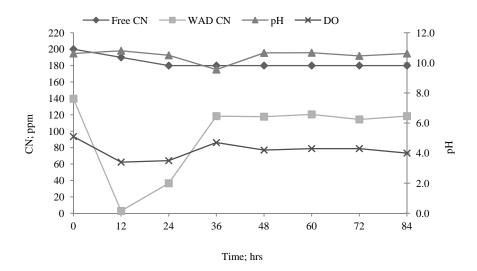


Fig. 6: Variation in WAD_{CN}, vs. and pH, DO in an existing tailings dam under aeration condition

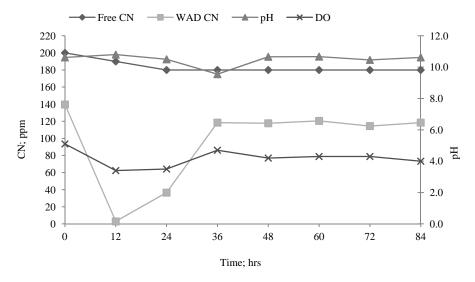


Fig. 7: Variation in free CN-, WAD_{CN}, vs. and pH, DO in an existing tailings dam under non-aeration condition

$$M^{2+} + 4CN^{-} \rightarrow M(CN)_{4}^{2-}$$
 (3)

During the day dissociation of the WAD_{CN} complex occurs, CN_F then hydrolyses. During the night depending on the available CN_F , WAD_{CN} cyanide is formed again hence the zig-zag pattern. This trend was not observed in the case of closed system. Hence light and oxygen enhance attenuation of WAD_{CN} species. From Fig. 7 points B, D, F and G show the trend of WAD_{CN} attenuation during the night where there was absence of light, while C, E and G shows the day condition where the WAD_{CN} concentration increases again in the presence of light and oxygen.

CONCLUSION

The following conclusions can be drawn from the studies:

- Natural attenuation of cyanide species in alkaline medium is accompanied by reduction in pH. It was found out that pH declined from 10.81 to 9.01. Under this condition free cyanide is attenuated within 60 h.
- Oxygen and sunlight are essential for natural attenuation of cyanide species. The study revealed that natural attenuation rapidly takes place during the day and during the night free cyanide from undecomposed cyanide may re-complex with metal ions in solution, thereby retarding attenuation of WAD cyanide in tailings dams.
- Natural attenuation of cyanide is not a suitable a suitable process for cyanide degradation in tropical environment.

REFERENCES

- Botz, M. and T. Mudder, 2000. Modelling of natural cyanide attenuation in tailings impoundment. J. Miner. Metall. Proc., 17(4): 228-233.
- Hendrix, J., J. Nelson and M. Ahmadiantehrani, 1987. Cyanide in precious metal mills impoundments. Proceeding of the AIME Annual Meeting.
- Kidd, C.H., 1988. Prediction of solute transport from gold mines tailings, Coromendel, New Zealand. Proceeding of the 3rd International Mine Water Conference. Melbourne, Australia.
- Lorosch, J., 2001. Process and Environmental Chemistry of Cyanidation. Degussa AG, Fraunkfurt, pp: 58-102.
- Marsden, J.O. and C.I. House, 2006. The Chemistry of Gold Extraction. 2nd Edn., Society for Mining, Metallurgy and Exploration, Inc., Littleton, Colorado, Littleton, CO, pp: 651.
- Moran, R.E., 1999. Cyanide in Mining. Retrieved from: http://www.mpi.org.au/campaigns/cyanide/cyanide_chemistry/. (Assessed on: May 20, 2006)
- Oudjehani, K., G.J. Zagury and L. Deschenes, 2002. Natural attenuation potential of cyanide via microbial activity in mine tailings. Appl. Microbiol. Biot., 58(3): 409-415.
- Simovic, L., W.J. Snodgrass, K.L. Murphy and J.W. Schmidth, 1985. Development of a model to describe the natural degradation of cyanide in gold mill effluents. Proceedings of the Conference on Cyanide and the Environment. Tucson, Ariz, pp: 413-432.
- Yannopoulos, J.C., 1991. The Extractive Metallurgy of Gold. Van Nostrand Reinhold, New York.