# Research Article Organochlorine Pesticides Detection in Blacberry (*Rubus* sp.,) by Electronic Nose

<sup>1</sup>C. Maldonado Yohanna del, <sup>1</sup>Y. Maldonado Lida, <sup>1, 2</sup>E. Rivera Maria and <sup>3</sup>A. Muñoz Luis
<sup>1</sup>University of Pamplona, Food Science and Technology, Engineering Faculty and Architecture, GIBA Research Group, University Campus, The Buque, Pamplona 543050,
<sup>2</sup>University of Pamplona, Engineering Faculty and Architecture, GIAAS Research Group,
<sup>3</sup>University of Pamplona, Engineering Faculty and Architecture, GIBUP Research Group,
Pamplona, Colombia

**Abstract:** The objective of the present investigation was to detect the organochlorine pesticides presence in Blackberry (*Rubus* sp.,) by means of the Electronic Nose, generating in the future an alternative tool for the early detection of these types of pollutants. The studied samples were randomly collected in the main market of the city of Pamplona, Norte de Santander (Colombia), followed by physical (surface area, color and firmness) and chemical (moisture, pH, soluble solids and titratable acidity) analysis to establish the appropriate maturity index. Organochlorine pesticide residues were detected (Aldrin, Beta-BHC, Delta-BHC, Gamma-BHC, Endosulfan I, Endosulfan II, 4, 4-DDE) by the coupled Gas Chromatography-Electroantennographic Detection recording (GC-EAD) and finally the measurement and validation of the method were made with the Electronic Nose. It was determined that the multisensory system is able to detect organochlorine pesticides in concentrations of 0.5; 0.7 and 1 ppm. The Electronic Nose application has potential as an alternative method for the early detection of traces of organochlorines and therefore for the innocuity of the agricultural products.

Keywords: Blackberry, chromatography, maturity index, multisensory system, organochlorine pesticides

# **INTRODUCTION**

Pesticides are substances or mixtures used by farmers throughout the world to prevent, destroy, repel or mitigate pests and diseases in order to conserve agricultural products, as well as to increase production and ensure that there is no possibility of crop loss by unwanted organisms (Zhang *et al.*, 2011; Bempah *et al.*, 2012). The most commonly used pesticides for pest control are insecticides and herbicides following fungicides, acaricides, nematicides, molluscicides and rodenticides (EPA, 2009). Pesticides can be chemically classified as:

- Organochlorines (OCs)
- Organophosphates
- Carbamates
- Urea substitutes

Among them, OCs are the most dangerous and persistent organic pollutants in the environment (Choi *et al.*, 2016; Barron *et al.*, 2017).

In recent years, the use and quantity of pesticides in agriculture is high, therefore an increase is expected in the coming decades to meet the growing demand for food (Liu et al., 2002; Bempah and Donkor, 2011). Its use is due to the biocidal properties and the selectivity that they possess (Cooper and Dobson, 2007; Cortes et al., 2006). However, inadequate use at erroneous times and levels of toxicity have led these substances to represent a potential risk to human health (de Albuquerque et al., 2017; Saeed et al., 2017) and for the general environment, affecting the soil (Andreu and Picó, 2004; Mahugija et al., 2014; Sánchez-Osorio et al., 2017), water (Mekonen et al., 2016; Kafilzadeh, 2015), air and some agricultural products (Bempah et al., 2016; Liu et al., 2016; Skretteberg et al., 2015); becoming contaminating waste in the final product that goes to the consumer and a negative impact on its commercialization (Guerrero, 2003; Francisand Betancour, 2007; Yadav et al., 2015); Then, carrying out monitoring and control is a primary activity in determining the quality and safety of food because most of the human population is exposed to pesticides, with babies being a specific vulnerable subgroup because their processes metabolites are immature and consume more fruits than adults (Lozowicka, 2015; Colosio et al., 2017).

Nowadays, foods are analyzed by different specific techniques, such as chromatography (Masiá et al.,

Corresponding Author: C. Maldonado Yohanna del, University of Pamplona, Food Science and Technology, Engineering Faculty and Architecture, GIBA Research Group, University Campus, The Buque, Pamplona 543050, Colombia

This work is licensed under a Creative Commons Attribution 4.0 International License (URL: http://creativecommons.org/licenses/by/4.0/).

2014; Hou *et al.*, 2016; Villaverde *et al.*, 2016) with the objective of establishing the residuality of the pesticides present in the product and the environment (López *et al.*, 2017). However, these analyzes are expensive, which has motivated scientists to investigate other fields, such as nanotechnology, obtaining results equal to or better than chromatography in shorter times and with lower costs. The use of the electronic nose has very interesting advantages (Quicazan *et al.*, 2011; Costa *et al.*, 2016; Ortiz *et al.*, 2016; Maldonado *et al.*, 2016).

The development of technology has allowed the electronic nose to become a valuable tool to solve problems in the world (Lundström *et al.*, 2007; Guo *et al.*, 2015; Fitzgerald *et al.*, 2017) and in different areas of knowledge (Jiang *et al.*, 2015) as the quality assessment and detection adulteration in food (Abbasi *et al.*, 2015; Herrero *et al.*, 2016).

To establish if chemical residues exist, the present investigation was proposed in the cultivation of blackberry (*Rubus* sp.,) in the region of Pamplona (Norte de Santander) of the 31 producers of the 35 localities of the Municipality (La Opinión, 2015) generating another alternative for reduce the time of detection of pesticides in fresh fruit and facilitate the acceptance or rejection of the product.

#### MATERIALS AND METHODS

**Raw material characterization:** In the selection and classification of the samples of blackberries (*Rubus* sp.,) the state of maturity contemplated in the norm NTC 04106 (Table 1).

Subsequently, physical characteristics (surface area, color and firmness) and chemical (moisture, soluble solids, pH and titratable acidity) of raw materials were analyzed in triplicate for each sample using the methods defined in the AOAC (1994) for food analysis.

Chromatographic analysis: The QuEchERS method was used for the extraction of organochlorine pesticide residues in the samples, using the certified mixture of organochlorine pesticides Part. No. M-8081-SC (AccuStandard, Inc., 125 Market Street, New Haven, CT 06513). Chromatographic analysis was performed on an HP 6890 Series PLUS gas chromatograph (Hewlett-Packard, Palo Alto, California, USA), equipped with an Electron Capture Detector (ECD). The column used in the analysis was DB-5 {5%phenyl-polo (methylsiloxane), 30 m×0.25 mm×0.25 µm. The injection was performed in Splitless mode (Viny = 1  $\mu$ L). To assess the sensitivity method, detection limit and pesticides quantification limit were determined. The pesticides analyzed in the fruit samples were Aldrin, Beta-BHC, Delta-BHC, Gamma-BHC, Heptachlor, Endosulfan I, Endosulfan II, 4, 4-DDE.

**Electronic nose system:** For the analysis of the prepared samples the Electronic Nose was used which

Maturity state	Description Fruit with a half-red area and a half purple area				
5					
6	Dark purple fruit				
T-11-2. Matrice and					
	sors used in E-nose 2.0				
Sensor reference	Specific use				
FS1	Sensor reference				
FS2	Hydrogen and fuels				
FS3	Combustible gases				
FS4	CFC				
FS5	Hydrogen sulfate				
FS6	Food odors, volatile gases, water vapor in food				
FS7	Organic vapors, alcohol, toluene, xylene				

is a prototype designed by the Electronic Engineering Program of the University of Pamplona called E-nose 2.0 (Ortiz, 2016) composed by a matrix of seven Metal Oxide Semiconductor Sensors (MOS) (Figaro Engineering, Osaka, Japan) (Table 2).

The organochlorine pesticides standard solutions were prepared using different solvents according to the pesticides characteristics: for Aldrin, Endosulfan I and II, Beta-BHC acetone was used and for Delta-BHC, Gamma-BHC, Heptachlor and 4, 4-DDE; Methanol. Samples were doped in the two maturity stages established with the POCs at three different concentrations (0.5, 0.7 and 1 ppm, respectively) for a total of 85 samples including the control sample. With the prepared solutions, the multisensory system was trained in order to capture and record the signals and patterns corresponding to each chemical, which were subsequently recorded and evaluated. In order to carry out the training of the Electronic Nose, rest time between each concentration (30 min) and the characteristics of the sensors were taken into account.

**Statistical analysis of data:** For the physicochemical analysis of the fruit samples was applied the Analysis of Variance (ANOVA). The statistical significance of the maturity stages was determined using the Tukey and DMS comparison test ( $p \le 0.05$ ). The physical-chemical analysis correlation, the chromatographic profile, the training, the measurement and the validation of data with Electronic Nose were realized through the Principal Components Analysis (PCA) and the Support Vector Machines (SVM), allowing the separation of non-linear data. The transformation was obtained with functions called cores processed in SPSS v 22.0.

### **RESULTS AND DISCUSSION**

**Physicochemical characteristics:** Figure 1 shows that there are significant statistical differences in L, a, b parameters between the 2 states of maturity of the blackberry. This is because anthocyanins and carotenoids increase as the fruit develops (Ayala *et al.*, 2013). The state of maturity 5 presents an intense red color with little purple drupes and the 6, has a dark purple coloration (NTC 4106, 1997). In the case of length, width and thickness for the  $2^{\circ}$  of maturity analyzed, the analysis of variance established

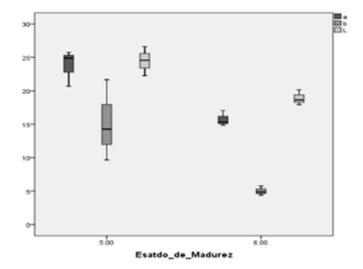


Fig. 1: Box plot of the color, length, width and thickness parameters with respect to the state of maturity of the blackberry

Table 3: ANOVA of the weight, moisture and <sup>o</sup>brix of the two maturity stages of the blackberry

Between groups Within groups	1	3.082	7.793	0.049
0 1	4			0.047
	- <b>T</b>	0.395		
Total	5			
Between groups	1	0.749	0.241	0.649
Within groups	4	3.113		
Total	5			
Between groups	1	0.107	0.299	0.614
Within groups	4	0.357		
Total	5			
	Between groups Within groups Total Between groups Within groups Total	Between groups1Within groups4Total5Between groups1Within groups4Total5	Between groups10.749Within groups43.113Total5Between groups10.107Within groups40.357Total5	Between groups10.7490.241Within groups43.113Total5Between groups10.1070.299Within groups40.357Total5

S.V.: Source of variation; M.S.: Mean square; \*: p<0.05 indicates significant difference

Table 4: Analysis of Variance (ANOVA) of pH and acidity of the two maturity stages of the blackberry

Parameter	Source	df	M.S.	F	p* value
pН	Between groups	1	3.286	172.623	0.00
	Within groups	4	0.190		
	Total	5			
Acidity	Between groups	1	62.727	55.923	0.02
	Within groups	4	1.122		
	Total	5			

M.S.: Mean square; \*: p<0.05 indicates significant difference

that there are no significant differences between the measures analyzed.

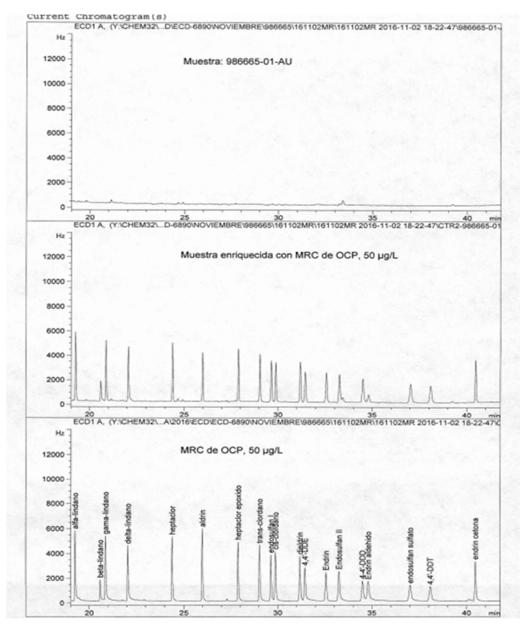
Table 3 shows that weight had statistically significant differences, observing a downward behavior between the maturity stage 5 and 6 of 7.65 to 7.58 g respectively. This can be due to the importance of the harvest, transfer, packing, storage and transport conditions of the fruit, since these can influence that the harvested blackberry does not reach the structural changes in the protopectin, generating softening of the tissues, releasing water and other compounds causing weight reduction. Regarding to the TSS content and moisture, the variance analysis established that there were no significant statistical differences between the two maturity stages, obtaining average values corresponding to 6.4-6.67 for brix and 82.85-83.56 for moisture.

In general, the fruit moisture content presented an upward trend attributable to the fulfillment of the biological cycle of the fruits in the phases of growth and maturation, as well as respiration (Alvarez-Herrera *et al.*, 2009). ANOVA showed that there is no statistically significant difference (p = 0.649) between the moisture means for the evaluated maturity states, results that are similar to those obtained by Ayala *et al.* (2013).

Regarding to the total soluble solids content, an directly proportional increase to the maturity degree was presented; behavior attributable to the conversion of the organic acids into sugars (Soledad *et al.*, 2012) or to the carbohydrate reserve of the plant due to the low fruit's photosynthetic capacity (Ayala *et al.*, 2013). The values obtained by SS variable differ from those reported in the standard NTC 4106 (7.2-7.7 for MD 5 and 7.9-8.5 for MD 6), but are similar to those obtained by Alzate-Quintero *et al.* (2010), who found in the evaluated blackberries of two zones of the Caldas department, that the average "Brix content obtained was of 6.948 and 6.432 respectively.

The above may be due to the fruits respiration that is classified as non-climacteric, characteristic that affect the soluble solids content, the sugars synthesis and other compounds during the fruit development and maturation, even when changes in coloration occur. Other factors that be taken into account are the variety of the fruit, the assimilative yield of the leaves, the leaf/fruit ratio, the weather conditions during its development and its storage conditions (Ayala et al., 2013). Likewise, the positive correlation between the maturity stage and the increase of TSS attributed to the conversion of organic acids into sugars or the translocation of reserve carbohydrates to simple saccharides due to the low fruit's photosynthetic capacity (Llácer, 2008). Table 4 shows that exist statistically significant differences between the pH and the acidity in the evaluated maturity stages.

These results are similar to those obtained by Ayala *et al.* (2013), Alzate-Quintero *et al.* (2010) and Bernal-Roa *et al.* (2014); who found significant



# Adv. J. Food Sci. Technol., 16(SPL): 125-133, 2018

Fig. 2: Organochlorine pesticides residues in blackberry (Rubus sp.,)

differences in the pH and the decrease of the acidity percentage of different maturity stages of the Castilla blackberry. According to Jaramillo *et al.* (2000), the pH and the soluble solids of the materials increase at the end of the maturation stage while the acidity percentage decrease.

Montalvo (2010) reports that this behavior is due to the natural biochemical changes in the fruit that occur in the first stages of the maturation process, where the organic acids concentration or other contributing hydrogen compounds increase, resulting from the activity of specific enzymes that promote the accumulation of sucrose and glucose during the fruit filling, causing the pH increase and the acid concentration decrease during the last maturation stages. In the same way, Ligia *et al.* (2010) concluded that the variable behavior of this parameter in the final maturity stages (5 and 6) is considered to be related to the increase in the respiratory rate and the content of sugars and pigments during the maturation and senescence. In the case of firmness, there were no significant differences between the evaluated fruit for the two maturity stages, with averaged values between 7.6-7.7 N respectively, values similar to reported by Moreno and Deaquiz Oyola (2016).

**Chromatographic analysis:** In the fresh fruit samples *Rubus* sp., analyzed no pesticide residues were found that exceeded the standard allowed limit (0.001 mg/mL) (Fig. 2). A similar case occurred with the results

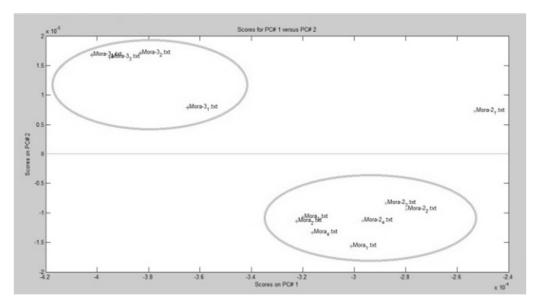


Fig. 3: PCA of fresh fruit without pesticide using the electronic nose

obtained by Guerrero (2003) who did not find residues that exceeded the Maximum Residue Limits (MRLs) in 95.4% of the fruit samples evaluated in different departments of Colombia.

Other similar results were obtained by Bempah *et al.* (2016) where data revealed that 80% of the fruit and vegetable samples analyzed contained pesticide residues below the Maximum Residue Limit (MRL) approved by the Food and Agriculture Organization of the United Nations/World Health Organization (FAO/WHO) of the Codex Alimentarius Commission (CAC).

**Electronic nose:** First, the PCA analysis was performed to establish if the electronic nose would recognize the fresh fruit without pesticide in its two states of maturity, as shown in Fig. 3, where was clear that there was a 100% of positive response of recognition of the sensors where the electronic nose separated the natural fruit from the pesticide contaminated fruit, result also obtained by Ortiz (2016).

Subsequently, analysis was performed to the pesticides under study in order to determine if the electronic nose differentiated the concentrations of 0.5; 0.7 and 1 ppm, obtaining that the Electronic Nose sensors classified the different pesticides concentrations under study (Fig. 4).

After analyzing the principals components in the pesticide contaminated fruit under study, the training of the Support Vector Machine (SVM) was performed with the SMO algorithm (Sequential Minimal Optimization) for the binary SVM using a RBF kernel (Radial Basis Function) or Gaussian with  $\sigma = 1$  and C = 100. Seven generalized signals of each pesticide with an average concentration of 0.5-0.7 and 1 ppm were used and then the classification was performed

using random signals (concentrations of pesticides different from those previously established) that were not used for the training of the machine and allowed to establish the robustness and reliability of the training. In addition, the percentages of detection of the pesticides by the sensors were established (Fig. 5) the sensors that have the best detection response to the pesticides present in the blackberry (*Rubus* sp.,)

The sensors that detected the signals were FS2, FS4 and FS5, relating an electrochemical energy that oscillates between 0.8 and  $1.5 \times 1011$  respectively; standing out a signal or electrochemical pattern of greater intensity (2 to 3.5  $1.5 \times 1011$ ) in the blackberry detection with Endosulfan II.

Taking into account the detection factors analyzed above, it can be inferred that the sensors selected for the detection of pesticides in the blackberry vary in comparison to the strawberry because of the characteristics of the volatile compounds of the fruit and the specificity of the sensors. In the blackberry, there are secondary metabolites that give the aroma, color and the characteristic flavor (Balasundram *et al.*, 2006). These compounds are flavonoids especially anthocyanins, with antioxidant capacity that promote the formation of products with a low toxicity like phenols, production of alcohols, aldehydes, esters and ketones and influence the red, blue and violet colors of the fruit (Magalhães *et al.*, 2008; Perkins-Veazie *et al.*, 2000) during storage.

The FS2, FS4 and FS5 sensors respond to aromatic compounds of short-chain organic substances such as combustible gases, Chlorofluorocarbons (CFCs) and organic vapors, alcohol, hydrogen and methane respectively (Table 2), with a recognition of 85.71% in general. Similar results were reported in the research conducted by Bernal-Roa *et al.* (2014), who stated that

Adv. J. Food Sci. Technol., 16(SPL): 125-133, 2018

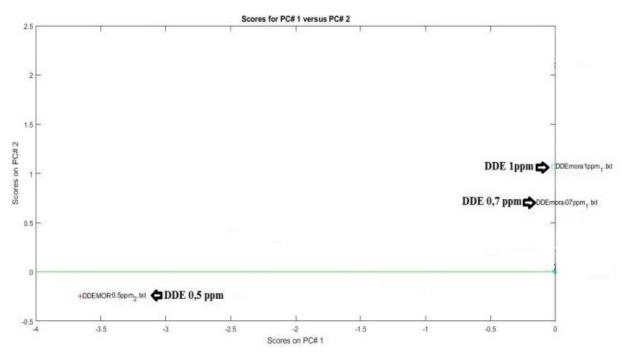


Fig. 4: PCA in blackberry (Rubus sp.,) contaminated with three different pesticide concentrations 4,4-DDE using electronic nose

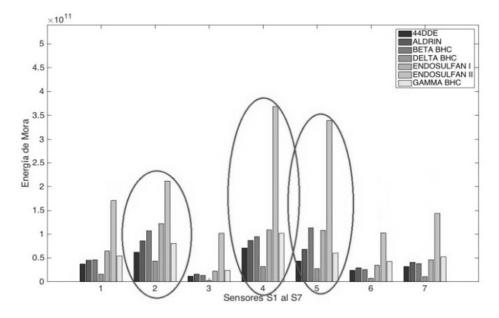


Fig. 5: Sensors response in the pesticides detection by electronic nose in blackberry (Rubus sp.,)

the state of harvest can be distinguished by the evaluation of the aromatic profile and the content of anthocyanins showing the total phenol content and the antioxidant capacity between different stages of maturity of the fruit. In the same way, they obtained that the volatile compounds released by the blackberry in maturity different states were detected by the sensors that recognized the following compounds: Hydrogen, methane, sulfur compounds and terpenes, alcohols and organic compounds; characteristics that are in line with those sensors used in the present investigation.

# CONCLUSION

The Electronic Nose is an alternative analytical instrument to detect traces of pesticides in different concentrations (0, 5; 0, 7 and 1 ppm, respectively) in the blackberry. Sensors FS2, FS4 and FS5 were identified as the most suitable for detecting aromatic compounds of blackberry with a recognition level of 85.71%. This allows us to propose this multisensory system as a monitoring and monitoring tool for chemical contaminants in the agro-food sector,

obtaining real-time results and other multiple advantages that provide a positive impact on food science and technology.

### ACKNOWLEDGMENT

To the Science Master and Food Technology of the University of Pamplona, the CROM-MASS laboratory of the University of Santander and the Engineer Jesus Ortiz.

# **CONFLICT OF INTEREST**

The authors state that there is no commercial or associative interest that represents a conflict of interest with the results of the article.

# REFERENCES

- Abbasi, H., S.M. Seyedain Ardabili, M.A. Mohammadifar and Z. Emam-Djomeh, 2015. Comparison of trial and error and genetic algorithm in neural network development for estimating farinograph properties of wheat-flour dough. Nutr. Food Sci. Res., 2(3): 29-38.
- Alvarez-Herrera, J.G., J.A. Galvis and H.E. Balaguera-López, 2009. Determinación de cambios físicos y químicos durante la maduración de frutos de champa (*Campomanesia lineatifolia* R. & P.). Agron. Colomb., 27(2): 253-259.
- Alzate-Quintero, A.C., N., Mayor-Marin and S. Montoya-Barreto, 2010. Influencia del manejo agronómico, condiciones edáficas y climáticas sobre las propiedades fisicoquímicas y fisiológicas de la mora (*Rubus glaucus* Benth.) en dos zonas de la región centro sur del departamento de caldas. Agronomía, 18(2): 37-46.
- Andreu, V. and Y. Picó, 2004. Determination of pesticides and their degradation products in soil: Critical review and comparison of methods. TrAC Trends Anal. Chem., 23(10-11): 772-789.
- AOAC, 1994. Official Methods of Analysis. 15th Edn., Association Official Analytical Chemists. Washington D.C., pp: 805-845.
- Ayala, S.L.C., R.C.P. Valenzuela and P.Y. Bohórquez, 2013. Caracterización Fisicoquímica de Mora de Castilla (*Rubus glaucus Benth*) en seis estados de madurez. Biotecnol. Sector Agropec. Agroind., 11(2): 10-18.
- Balasundram, N., K. Sundram and S. Samman, 2006. Phenolic compounds in plants and agri-industrial by-products: Antioxidant activity, occurrence, and potential uses. Food Chem., 99(1): 191-203.
- Barron, M.G., Z.J. Ashurova, M.A. Kukaniev, H.K. Avloev, K.K. Khaidarov *et al.*, 2017. Residues of organochlorine pesticides in surface soil and raw foods from rural areas of the Republic of Tajikistan. Environ. Pollut., 224: 494-502.

- Bempah, C.K. and A.K. Donkor, 2011. Pesticide residues in fruits at the market level in Accra Metropolis, Ghana, a preliminary study. Environ. Monit. Assess., 175(1-4): 551-561.
- Bempah, C.K., A. Buah-Kwofie, E. Enimil, B. Blewu and G. Agyei-Martey, 2012. Residues of organochlorine pesticides in vegetables marketed in Greater Accra Region of Ghana. Food Control, 25(02): 537-542.
- Bempah, C.K., A.A. Agyekum, F. Akuamoa, S. Frimpong and A. Buah-Kwofie, 2016. Dietary exposure to chlorinated pesticide residues in fruits and vegetables from Ghanaian markets. J. Food Compos. Anal., 46: 103-113.
- Bernal-Roa, L.J., L.A. Melo and C. Díaz-Moreno, 2014. Evaluación del Perfil Aromático y Propiedades Antioxidantes durante la Maduración de Frutos de Mora (*Rubus glaucus* Benth). Proceeding of the 2nd IC on Postharvest and Quality Management of Horticultural Products of Interest for Tropical Regions. ISHS Acta Horticulturae 1016, pp: 39-45.
- Choi, M., I.S. Lee and R.H. Jung, 2016. Rapid determination of organochlorine pesticides in fish using selective pressurized liquid extraction and gas chromatography-mass spectrometry. Food Chem., 205: 1-8.
- Colosio, C., F.M. Rubino and M.A. Pesticides, 2017. Reference Module in Biomedical Sciences International Encyclopedia of Public Health. 2nd Edn., pp: 454-462.
- Cooper, J. and H. Dobson, 2007. The benefits of pesticides to mankind and the environment. CropProt., 26(09): 1337-1348.
- Cortes, J.M., R. Sánchez, E.M. Díaz-Plaza, J. Villen and A. Vásquez, 2006. Large volume GC Injection for the analysis of organophosphorus pesticides in vegetables using the through oven transfer adsorption desorption (TOTAD) Interface. J. Agr. Food Chem., 54(6): 1997-2002.
- Costa, C., C. Taiti, M.C. Strano, G. Morone, F. Antonucci, S. Mancuso, S. Claps, F. Pallottino, L. Sepe, N. Bazihizina and P. Menesatti, 2016. Chapter 8-multivariate approaches to electronic nose and PTR-TOF-MS technologies in Agro-food products. Electronic Noses and Tongues in Food Science, pp: 73-82.
- de Albuquerque, N.C.P., D.B. Carrao, M.D. Habenschus and A.R.M. de Oliveira 2017.
   Metabolism studies of Chiral Pesticides: A critical review. J. Pharm. Biomed. Anal., 147: 89-109.
- EPA, 2009. Agencia de Protección Ambiental de los Estados Unidos. ¿What Is a Pesticide? Retrieved form: https://www.epa.gov/ingredients-usedpesticide-products/basic-information-aboutpesticide-ingredients.

- Fitzgerald, J.E., E.T.H. Bui, N.M. Simon and H. Fenniri, 2017. Artificial nose technology: Status and prospects in diagnostics. Trends Biotechnol., 35(1): 33-42.
- Francis, P. and P. Betancourt, 2007. Residuos de plaguicidas organoclorados y organofosforados en el cultivo de cebolla en la depresión de Quíbor, Venezuela. Bioagro, 19(2): 69-78.
- Guerrero, J.A., 2003. Estudio de residuos de plaguicidas en frutas y hortalizas en áreas específicas de Colombia. Agron. Colomb., 21(3): 198-209.
- Guo, W., F. Gan, H. Kong and J. Wu, 2015. Signal model of electronic noses with metal oxide semiconductor. Chemometr. Intell. Lab., 143: 130-135.
- Herrero, J.L., J. Lozano, J.P. Santos and J.I. Suárez, 2016. On-line classification of pollutants in water using wireless portable electronic noses. Chemosphere, 152: 107-116.
- Hou, X., S. Lei, L. Guo and S. Qiu, 2016. Optimization of a multi-residue method for 101 pesticides in green tea leaves using gas chromatography-tandem mass spectrometry. Rev. Bras. Farmacogn., 26(4): 401-407.
- Jaramillo, B., M. Torres, M. Pinzón and G. Franco, 2000. Caracterización y cuantificación de azúcares y ácidos no volátiles de tres materiales de mora, (*Rubusglaucus benth*) por HPLC. Memorias Tercer Seminario de Frutales de clima moderado, pp: 330-335.
- Jiang, H., H. Zhang, Q. Chen, C. Mei and G. Liu, 2015. Recent advances in electronic nose techniques for monitoring of fermentation process. World J. Microb. Biot., 31(12): 1845-1852.
- Kafilzadeh, F., 2015. Assessment of organochlorine pesticide residues in water, sediments and fish from Lake Tashk, Iran. Achiev. Life Sci., 9(2): 107-111.
- La Opinión, 2015. "s.f". Crece producción de mora en Pamplona. Región Ocaña-Pamplona. La opinión. Retrieved from: http://www.laopinion.com.co/pamplona/creceproduccion-de-mora-en-pamplona-103898.
- Ligia, R., L. López and M. García, 2010. Determinación de la composición química y actividad antioxidante en distintos estados de madurez de frutas de consumo habitual en Colombia, mora (*Rubus glaucus* B.), maracuyá (*Passiflora edulis* S.), guayaba (*Psidium guajava* L.) y papayuela (*Carica cundinama*). Alimentos hoy Rev. Asociación Colombiana Cienc. Tecnol. Alimentos, 19(21): 35-42.
- Liu, C.J., W.J. Men, Y.J. Liu *et al.*, 2002. The pollution of pesticides in soils and its bioremediation. Syst. Sci. Comp. Stud. Agri., 18(4): 295-297.

- Liu, Y., S. Li, Z. Ni, M. Qu, D. Zhong, C. Ye and F. Tang, 2016. Pesticides in persimmons, jujubes and soil from China: Residue levels, risk assessment and relationship between fruits and soils. Sci. Total Environ., 542: 620-628.
- Llácer, J., 2008. La calidad Interna de los Cítricos de Mesa. Número 23. Infopost. 1-2.
- López, A., C. Coscollà, V. Yusà, S. Armenta, M. de la Guardia and F.A. Esteve-Turrillas, 2017.
  Comprehensive analysis of airborne pesticides using hard cap espresso extraction-liquid chromatography-high-resolution mass spectrometry. J. Chromatogr. A, 1506: 27-36.
- Lozowicka, B., 2015. Health risk for children and adults consuming apples with pesticide residue. Sci. Total Environ., 502: 184-198.
- Lundström, I., H. Sundgren, F. Winquist, M. Eriksson, C. Krantz-Rülcker and A. Lloyd-Spetz, 2007. Twenty-five years of field effect gas sensor research in Linköping. Sensor. Actuat. B-Chem., 121(1): 247-262.
- Magalhães, L.M., M.A. Segundo, S. Reis and J.L. Lima, 2008. Methodological aspects about in vitro evaluation of antioxidant properties. Anal. Chim. Acta, 613(01): 1-19.
- Mahugija, J.A., B. Henkelmann and K.W. Schramm, 2014. Levels, compositions and distributions of organochlorine pesticide residues in soil 5-14 years after clean-up of former storage sites in Tanzania. Chemosphere, 117: 330-337.
- Maldonado, O.Y., M.L. Maldonado and M.E. Rivera, 2016. Estado del arte de los métodos para detección de Pesticidas Organoclorados en frutas. Limentech Cien. Tecnol. Alimentaria, 14(2): 22-41.
- Masiá, A., C. Blasco and Y. Picó, 2014. Last trends in pesticide residue determination by liquid chromatography-mass spectrometry. Trends Environ. Anal. Chem., 2: 11-24.
- Mekonen, S., R. Argaw, A. Simanesew, M. Houbraken, D. Senaeve, A. Ambelu and P. Spanoghe, 2016. Pesticide residues in drinking water and associated risk to consumers in Ethiopia. Chemosphere, 162: 252-260.
- Montalvo, D.A., 2010. Evaluación de la calidad poscosecha de las accesiones seleccionadas de mora de castilla (*Rubusglaucus benth*) provenientes de las provincias de Tungurahua y Bolívar [Tesis de pregrado en Ingeniería Agroindustrial]. Quito (Ecuador): Escuela Politécnica Nacional, Facultad de Ingeniería Química y Agroindustria, pp: 174.
- Moreno, B.L. and Y.A. Deaquiz Oyola, 2016. Caracterización de parámetros fisicoquímicos en frutos de mora (*Rubus alpinus* Macfad). Acta Agron., 65(2): 130-136.
- NTC 4106, 1997. Instituto Colombiano De Normas Técnicas Y Certificación. Frutas Frescas. Mora de Castilla. Especificaciones. Bogotá: ICONTEC, pp: 1-15.

- Ortiz, S., 2016. Detección de Plaguicidas (organoclorados) en alimentos frescos (Frutas) usando una nariz electrónica. Tesis de Maestría, Universidad dePamplona, Pamplona, Norte de Santander.
- Ortiz, J., O. Gualdron and C.M. Duran, 2016. Detection of pesticide in fruits using an electronic nose. Aust. J. Basic Appl. Sci., 10(1010): 107-113.
- Perkins-Veazie, P., J.R. Clark, D.J. Huber and E.A. Balwin, 2000. Ripening physiology in 'Navaho' thornless blackberries: Color, respiration, ethylene production, softening, and compositional changes. J. Am. Soc. Hort. Sci.,125(3): 357-363.
- Quicazan, S.M.C., M.A.C. Díaz, D.C.M. Zuluaga, 2011. La Nariz electrónica, una novedosa herramienta para el control de procesos y calidad en la industria agroalimentaria. Vitae, Rev. Fac. Quím. Farm., 18(2): 209-217.
- Saeed, M.F., M. Shaheen, I. Ahmad, A. Zakir, M. Nadeem *et al.*, 2017. Pesticide exposure in the local community of Vehari District in Pakistan: An assessment of knowledge and residues in human blood. Sci. Total Environ., 587: 137-144.
- Sánchez-Osorio, J.L., J.V. Macías-Zamora, N. Ramírez-Álvarez and T.F. Bidleman, 2017. Organochlorine pesticides in residential soils and sediments within two main agricultural areas of northwest Mexico: Concentrations, enantiomer compositions and potential sources. Chemosphere, 173: 275-287.

- Skretteberg, L.G., B. Lyrån, B. Holen, A. Jansson, P. Fohgelberg, K. Siivinen *et al.*, 2015. Pesticide residues in food of plant origin from Southeast Asia-a Nordic project. Food Control, 51: 225-235.
- Soledad, M.C.R., C.M.B. Guacaneme, G.A.L. Moreno, W.S.T. Aponte and H.E.B. Lopez, 2012. Comportamiento del fruto de agraz (*Vaccinium meridionale* Swartz) cosechado en diferentes estados de madurez y almacenado en refrigeración. Rev. Fac. Nac. Agron., 65(2): 6615-6625.
- Villaverde, J.J., B. Sevilla-Morán, C. López-Goti, J.L. Alonso-Prados and P. Sandín-España, 2016. Trends in analysis of pesticide residues to fulfil the European Regulation (EC) No. 1107/2009. TrAC Trends Anal. Chem., 80: 568-580.
- Yadav, I.C., N.L. Devi, J.H. Syed, Z. Cheng, J. Li, G. Zhang and K.C. Jones, 2015. Current status of persistent organic pesticides residues in air, water, and soil, and their possible effect on neighboring countries: A comprehensive review of India. J. Sci. Total Environ, 511: 123-137.
- Zhang, W., F. Jiang and J. Ou, 2011. Global pesticide consumption and pollution: With China as a focus. Proc. Int. Acad. Ecol. Environ. Sci., 2: 125-144.